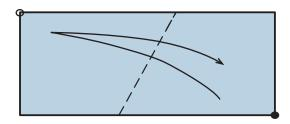
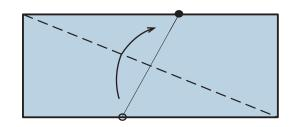
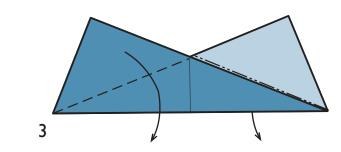
Starfish by Tung Ken Lam

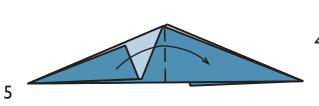


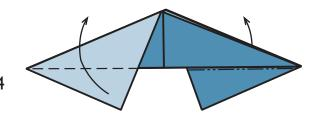
Start with an oblong. These diagrams use a 1:1+√2 rectangle i.e. the rectangle left over from cutting a square from A4 or A5. You can use other proportions but you might need more (or fewer) folds in steps 3 and 4. Units made from oblongs shorter than 1:√3 have a small flap that can be used for locking.

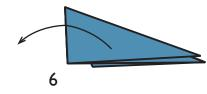


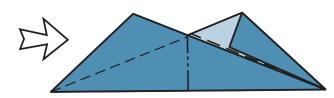
2 Fold the diagonal using reference points.

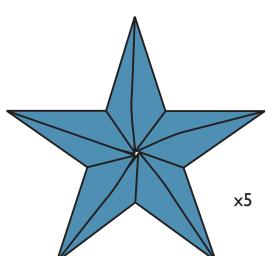












9 You can join more units together or use fewer, depending on the rectangle used.

